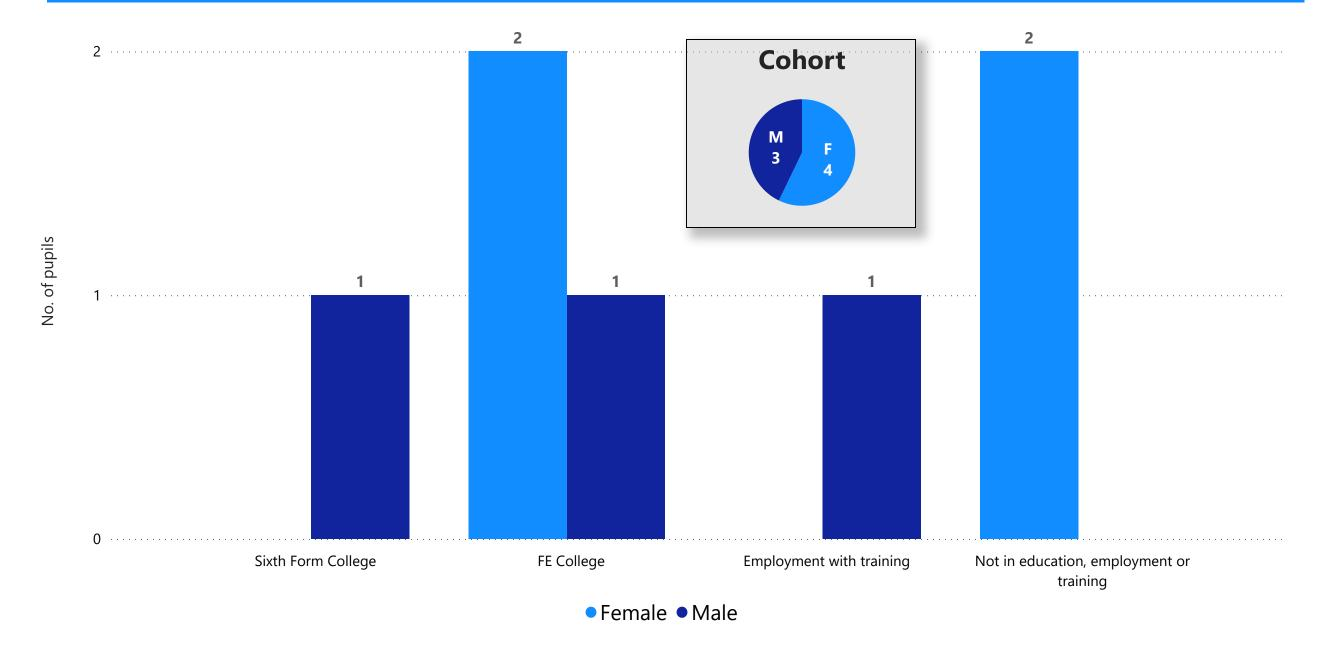


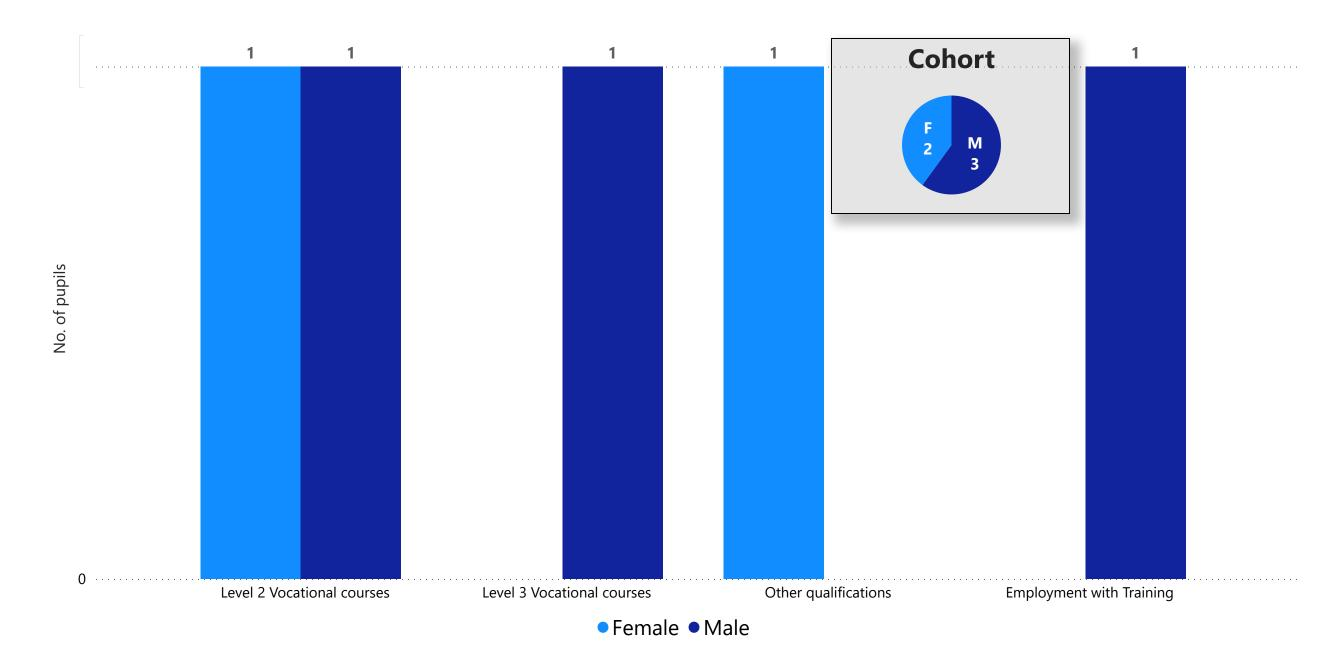


# **Riverside Meadows Academy - St Neots**

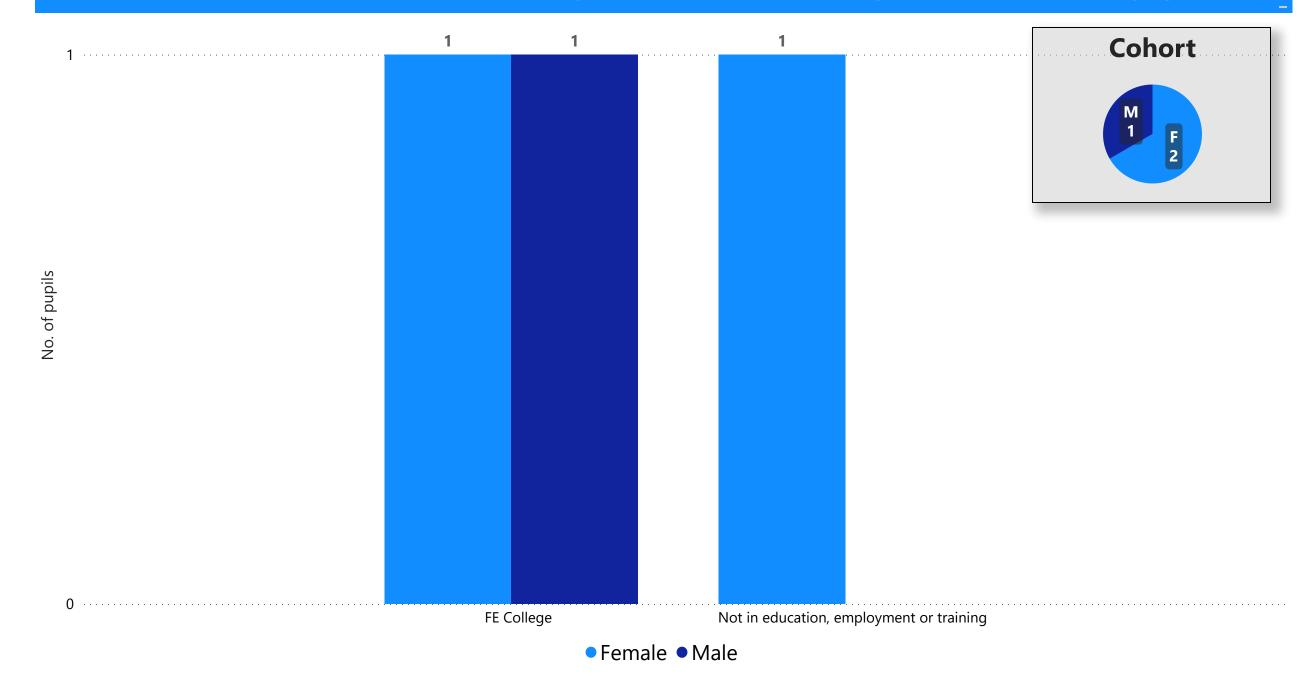
## Education, Employment and Training destinations by gender



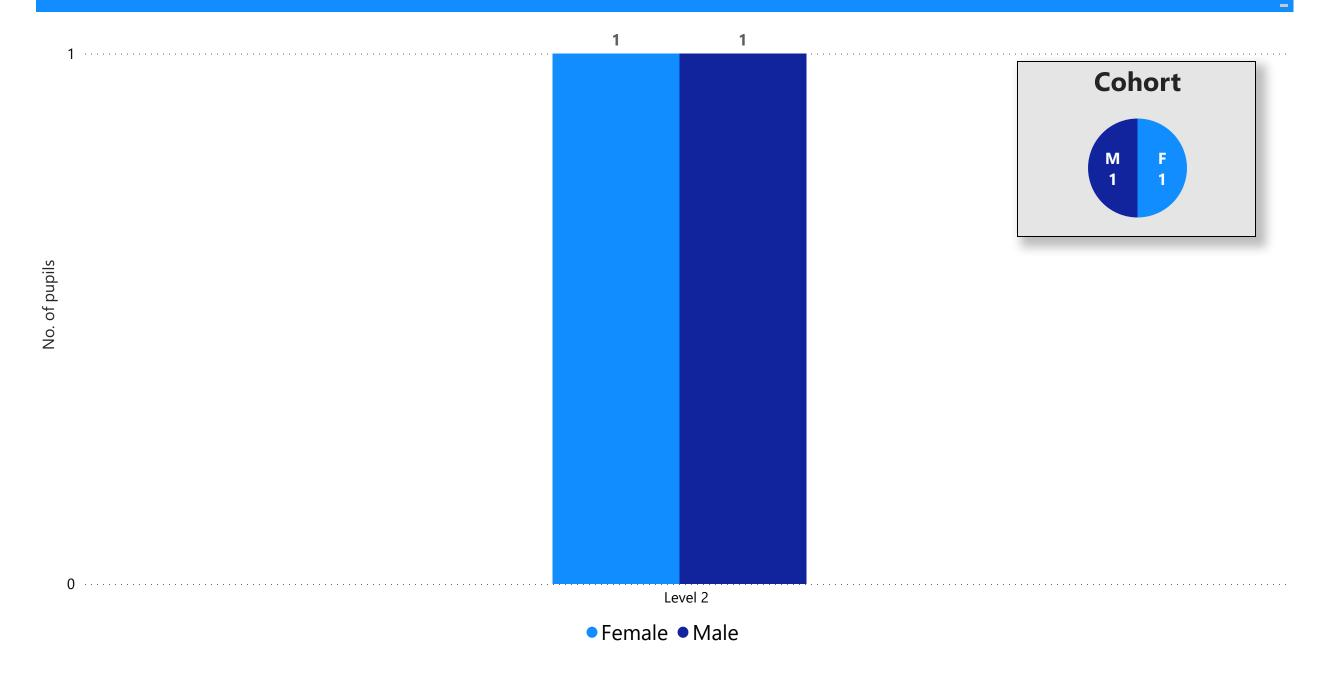
## Destination by Year 12 course level and gender



#### Pupil Premium Education, Employment and Training destinations by gender



## Pupil Premium destinations by Year 12 course and gender



## Education, Employment and Training historical trends

#### **Destination**

| Year                                     | 2021   |      |      |      |       |      |        |      | Total |      |       |      |    |      |
|--|--------|------|------|------|-------|------|--------|------|-------|------|-------|------|----|------|
| Gender                                   | Female |      | Male |      | Total |      | Female |      | Male  |      | Total |      |    |      |
| Destination                              | #      | %    | #    | %    | #     | %    | #      | %    | #     | %    | #     | %    | #  | %    |
| School Sixth Form                        |        |      | 1    | 13%  | 1     | 8%   |        |      |       |      |       |      | 1  | 5%   |
| Sixth Form College                       |        |      |      |      |       |      |        |      | 1     | 33%  | 1     | 14%  | 1  | 5%   |
| FE College                               | 4      | 80%  | 6    | 75%  | 10    | 77%  | 2      | 50%  | 1     | 33%  | 3     | 43%  | 13 | 65%  |
| <b>Employment with training</b>          |        |      | 1    | 13%  | 1     | 8%   |        |      | 1     | 33%  | 1     | 14%  | 2  | 10%  |
| Other (part-time learning/employment)    | 1      | 20%  |      |      | 1     | 8%   |        |      |       |      |       |      | 1  | 5%   |
| Not in education, employment or training |        |      |      |      |       |      | 2      | 50%  |       |      | 2     | 29%  | 2  | 10%  |
| Total                                    | 5      | 100% | 8    | 100% | 13    | 100% | 4      | 100% | 3     | 100% | 7     | 100% | 20 | 100% |

#### **Year 12 Course level**

| Year                 | 2021 |        |   |      |    |       |   |        | Total |      |   |       |    |      |
|----------------------|------|--------|---|------|----|-------|---|--------|-------|------|---|-------|----|------|
| Gender               | F    | Female |   | Male |    | Total |   | Female |       | Male |   | Total |    |      |
| Qualification        | #    | %      | # | %    | #  | %     | # | %      | #     | %    | # | %     | #  | %    |
| Level 1              | 1    | 33%    | 4 | 50%  | 5  | 45%   |   |        |       |      |   |       | 5  | 31%  |
| Level 2              | 1    | 33%    | 1 | 13%  | 2  | 18%   | 1 | 50%    | 2     | 67%  | 3 | 60%   | 5  | 31%  |
| Level 3              |      |        |   |      |    |       |   |        | 1     | 33%  | 1 | 20%   | 1  | 6%   |
| Other qualifications | 1    | 33%    | 3 | 38%  | 4  | 36%   | 1 | 50%    |       |      | 1 | 20%   | 5  | 31%  |
| Total                | 3    | 100%   | 8 | 100% | 11 | 100%  | 2 | 100%   | 3     | 100% | 5 | 100%  | 16 | 100% |